

### Demonstration of superluminal and slow light propagation in Erbium-doped fiber

### Aaron Schweinsberg, Matthew S. Bigelow\*, Nick N. Lepeshkin, Robert W. Boyd

The Institute of Optics, University of Rochester, Rochester, NY 14627

and

#### Sebastian Jarabo

Departamento de Fisica Aplicada, Facultad de Ciencias, Universidad de Zaragoza, 50009 Zaragoza, Spain

Optical Society of America Annual Meeting Tuesday, October 12, 2004

\*Now at The United States Air Force Academy, Colorado Springs, CO 80840





- Theory of slow / fast light in Erbium doped fiber
- Advantages of using coherent population oscillations and EDF
- Demonstration of phase delay and advancement of sinusoidal modulation
- Experimental results with Gaussian pulses
- Conclusion





- Coherent Population Oscillations: ground state population of a medium oscillates at the beat frequency between two applied optical fields.
  - The resulting narrow hole in the medium's gain or absorption spectrum produces a region of high dispersion and anomalous group velocities.

$$\nu_g = \frac{c}{n + \omega \frac{\partial n}{\partial \omega}}$$

$$E_0, \omega_1 = 2 \pi c / 1550 \text{ nm}$$

$$E_m, \omega_m = \omega_1 + \Delta$$

Erbium Doped Fiber (pumped at 980 nm)

$$E_{\rm m}$$
,  $\omega_{\rm m} = \omega_1 + \Delta$ 

Measure relative absorption and delay

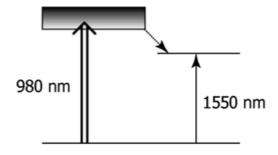


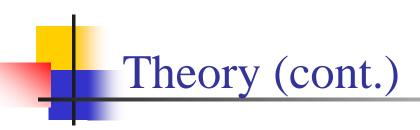


Assuming a fast decay from the pump-absorption level, the EDF can be analyzed in terms of rate equations for a two level system. The equation for the ground state population is given by

$$\frac{\partial n}{\partial t} = \frac{\rho - n}{\tau} + \left(1 - \frac{n}{\rho}\right) \beta_s I_s - \frac{n}{\rho} \alpha_s I_s - \frac{n}{\rho} \alpha_p I_p$$

where n is the ground state population density,  $\rho$  is the Er ion density,  $\tau$  is the metastable level lifetime (~10.5 ms),  $I_p$  is the pump intensity  $I_s$  is the signal intensity,  $\beta_s$  is the signal emission coefficient and  $\alpha_p$ ,  $\alpha_s$  are the pump and signal absorption coefficients [1]







If we modulate the signal intensity:  $I_s = I_0 + I_m \cos(\Delta t)$ 

We produce oscillations in the ground state population  $n(t) = n_0 + n_\delta(t)$ ,  $n_\delta(t)$  is given by:

$$n_{\delta}(t) = 2I_m G\left(\frac{\omega_c cos(\Delta t) + \Delta sin(\Delta t)}{\omega_c^2 + \Delta^2}\right)$$

where 
$$G = -\frac{n_0}{\rho}(\alpha_s + \beta_s) + \beta_s$$
, and  $\omega_c = \frac{1}{\tau} + \frac{\alpha_p I_p}{\rho} + \frac{(\alpha_s + \beta_s)I_s}{\rho}$ 

G is a balance between the net gain and absorption in the medium and its sign determines the sign of both the modulation gain and the group velocity.

 $\omega_c$  is an "effective corner frequency" that determines the width of the spectral hole and the maximum modulation frequency where we can see slow or fast light.

cosine term of  $n_{\delta}$  -> modulation gain, sine term -> phase advancement





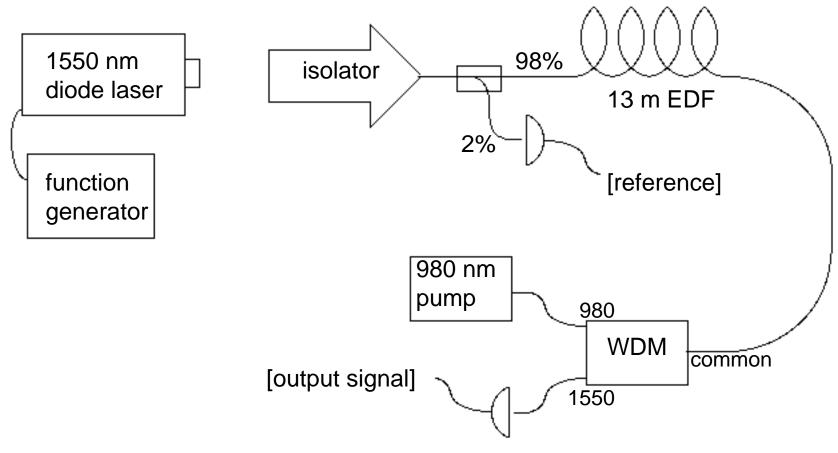
#### Advantages of the EDF system

- Coherent Population Oscillations
  - Room temperature
  - Works in a solid
  - Pulses can be self-delayed
- Specific to Erbium doped fiber
  - Long interaction lengths
  - Makes use of existing technologies at 1550 nm
  - Pulses can still be self-delayed, but separate pump allows for independent tuning of delay and for negative group velocities



### Experimental Setup (modulation) University of Rochester



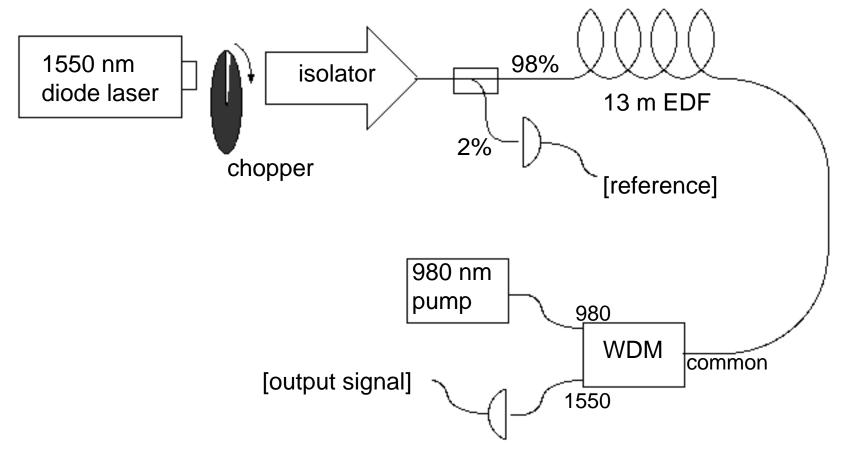


Input shaped either with current modulation from function generator (sinusoid) or with a chopper (Gaussian pulses)





### Experimental Setup (pulses)

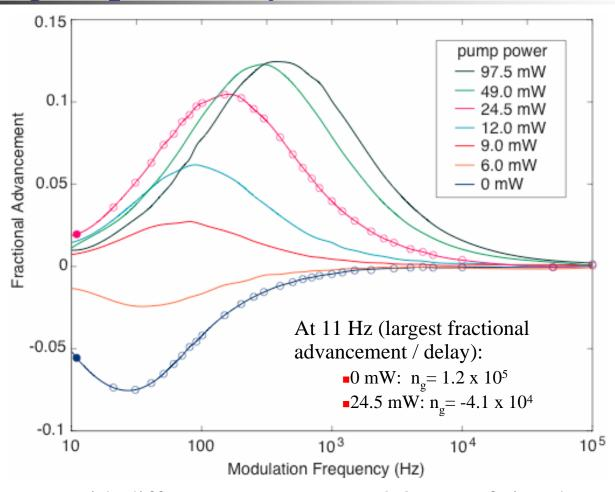


Input shaped either with current modulation from function generator (sinusoid) or with a chopper (Gaussian pulses)



## Modulation frequency dependence of group velocity in EDF



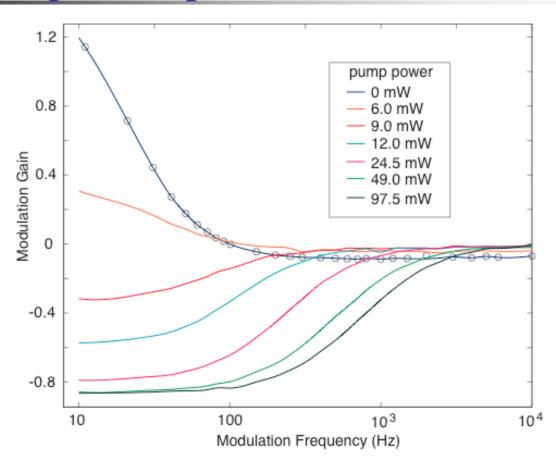


- Traces with different pump powers, 0.8 mW of signal power
- Anomalous pulse propagation speeds occur over ~1.5 decades
  - magnitude and shift depend on pump and signal powers



# The Hole in the Gain and Absorption Spectra (measured)



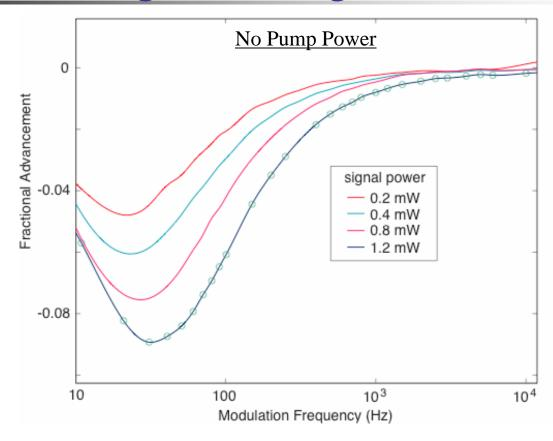


- As predicted by theory, the input field creates a spectral hole in the absorption or gain spectrum.
- With a minimum width of  $1/\tau$ , it is susceptible to power-broadening.





#### Broadening From Signal Power

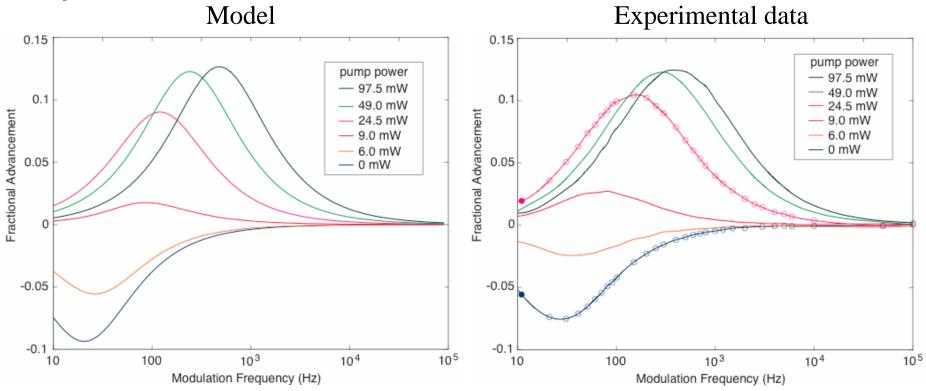


- With no pump, increasing the signal power will broaden the spectral hole significantly
- The magnitude of fractional delay is increased, and the peak is pushed to higher frequencies



### Numerical Modeling



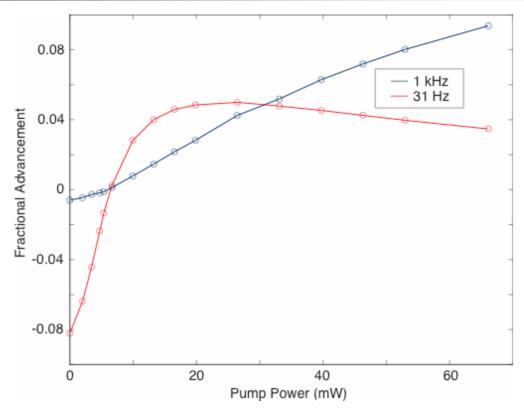


- Propagation equations can be solved numerically
- Simulations display good agreement with experimental results





#### Tuning Delay with Pump Power

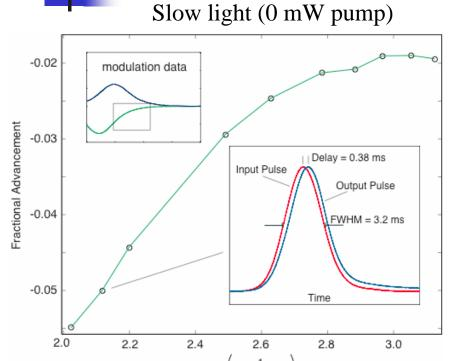


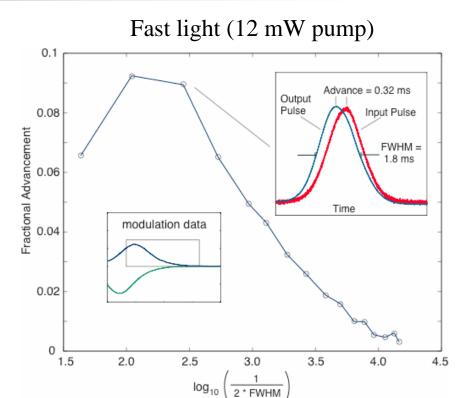
- For a given modulation frequency, the delay can be tuned continuously by changing the pump power
- Slow light <-> fast light!



### Delay and Advancement of Gaussian Pulses







- Gaussian pulses propagate with a group velocity that is either slow or superluminal depending on pump power
- For pulses shown:  $n_{g(slow)} = 8.8 \times 10^3$ ,  $n_{g(fast)} = -2100$





- Slow and fast light observed in Erbium doped fiber
- Group velocity can be tuned by changing the pump power
- Effect observed both with sinusoidal modulation and Gaussian pulses
- Future work will focus on applications and systems engineering
  - Search for dopants with faster response time